

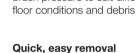
The Godrej Manual Sweeper effectively sweeps a variety of floor surfaces such as concrete, asphalt, tile, wood and carpet. It is practical and useful indoors as well as outdoors to clean hallways, passages, workshop or warehouse floors and outdoor pathways. It is the best suited machine for noise-sensitive indoor environments. Its compact construction allows it to easily pass through doorways.



Steel skeletal frame: Strong light-weight frame, powder coated for durable finish



Tool free pressure adjustment: Hand operated knob sets main brush pressure to suit different



Quick, easy removal of dust hopper:

Convenient locking knob and lifting handle Fibre reinforced plastic hopper – strong, durable and light-weight



Rubber skirting on sides: Ensures dust thrown by side brush is trapped and picked up by



Front caster wheel: For ease of operation


BENEFITS

- Effectively cleans light litter, loose soil and small industrial and commercial debris
- Side brush cleans hard-to-reach spaces like kerbs, wall corners and crevices
- Light weight hopper with lifting handle one step removal for emptying
- 700 mm wide sweeping path cleaning capacity of 1500 sq. m per hour
- 40 litre hopper capacity allows cleaning of large area before hopper needs to be emptied
- Manual operation means no batteries to re-charge and no power chords to manage, Virtually maintenance free operation

APPLICATIONS


Factories and workshops Stores and warehouses Hotels Hospitals Petrol pumps Railway stations Parking lots Open pathways Airports Shopping malls Housing colonies Stadiums and auditoriums

HOW IT WORKS



Main brush

- Long lasting polypropelene bristles
- Bristle pattern maximizes . collection of dust



Effective sweeping mechanism

- Geared brush drive throws debris forward into the hopper
- Sweeps variety of surfaces such as concrete, asphalt, tile, wood and carpet



Efficient dust collection

Effectively collects industrial and commercial debris like small nails, pins, bolts, paper, tape, plastic, leaves, loose soil, pebbles etc.



Side brush:

Sweeps debris away from walls and corners into the path of the main brush



- The operator pushes the machine forward. Rolling motion of the wheels drives the main brush through a gear train
- Large diameter rubber wheels and gear train ensure that minimal effort is required to push the sweeper

Benefits of side brush:

- Can be folded up for storage and transport
- Spring loaded mechanism ensures correct pressure applied for effective cleaning
- Belt driven from the main gear train

TECHNICAL SPECIFICATION

Cleaning capacity	1500 sq.m/hr	
Cleaning path width	700 mm	
Hopper capacity	40 litre	
Packed weight	31 kg	
Machine weight	25 kg	
Machine dimension L x B x H (Without Handle)	790 mm x 760 mm x 460 mm	





In case of any queries, feel to contact: **Marketing Department**

GODREJ & BOYCE MFG. CO. LTD. Vikhroli, Mumbai - 400 079 Email: mhemktg@godrej.com

new at Godrej Material Handling, check out www.godrejmhe.in



Branches & Service Centres

- Ahmedabad: 079 66060646
- Anmedabad: 0/9 66060646 Bangalore: 080 66472251 Bhubaneshwar: 0674 2583810 / 0674 2580609 Chandigarh: 0172 5012525 Chennai: 044 66544431 Coimbatore: 0422 2545799 / 599 Delhi: 011 66507340

- Guwahati: 03612 468248 Hyderabad: 040 66431203
- Jaipur: 0141 6701441
 Kochi: 0484 6612777
- Kolkata: 033 66013771
- Lucknow: 0522 6754961 Mumbai: 022 67961725

- Pune: 020 66255121
 Raipur: 0771 6606606
 UAE: +971 55 899 2305 / 2316
 Vizag: 0891 2517930